
# **ULTIMATE PRO KEY (Red Board) BMW**

Please connect as in diagram below, don't forget the jumper settings.



- 1) All Jumpers OFF = Test Mode
- 2) BMW F Series (CAS or Dash) = J3 ON


#### BMW CAS 4 - MCU 5M48H - JUMPER 3 ON

Suitablefor7SeriesF01,5SeriesGTF07,5SeriesF10,1SeriesF20,3SeriesF30fittedwithCAS4 with MCU mask 5M48H.






www.enigmatool.co.uk




### BMW 1 Series F20 / 3 Series F30 / 4 Series F32 Back of dash – JUMPER 3 ON





BMW 1 Series F20 / 3 Series F30/ 4 Series F32 Back of dash – JUMPER 3 ON




### BMW F30 3 SERIES , 4 SERIES F32 WITH MOST CONNECTOR – JUMPER 3 ON




### BMW 5 Series F10 / 7 Series F01 Back of dash – JUMPER 3 ON






### BMW X5 (F15) Back Of Dash – JUMPER 3 ON




#### BMW X5 (F15) Back Of Dash V2 - JUMPER 3 ON



## NEW Mini - F56/F55 Paceman/Countryman- Back Of Dash - JUMPER 3 ON





#### BMW 5/7 Series (G Chassis)

